






Worksheet 1: Animals

Look at the picture. Find the correct word in the box and write it on the line.



It's a giraffe tiger sheep.



It's a mouse monkey bird.



It's a lizard frog snake.



It's a dog duck chicken.





Worksheet 2: The body and the face

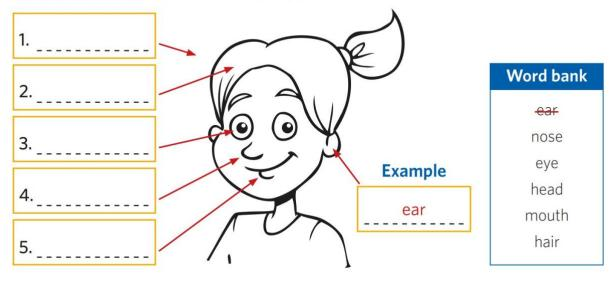
Look at the picture. Answer the questions. Write 1 or 2 words or a number.

- 1 How many feet have you got?
- 2 How many eyes have you got?
- 3 What have you got in your hand?
- 4 How many noses have you got?
- 5 What colour are your hands?
- 6 What colour is your hair?

2	
 	 ••••••



This young learner has a nice smile on her face. Choose words from the *Word bank* and write them on the lines. There is one example.

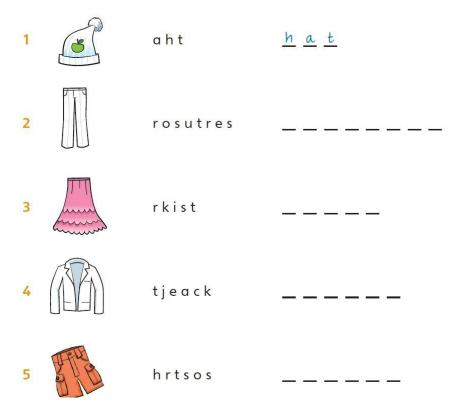






Worksheet 3: Clothes

Look at the pictures and letters. Write the words.




Colour the clothes in the clothes shop. There is one example.

Example

The t-shirt is black.

Sentences

- 1. The dress is orange.
- 2. The trousers are blue.
- 3. The jacket is green.
- **4.** The skirt is purple.
- 5. The hat is yellow.

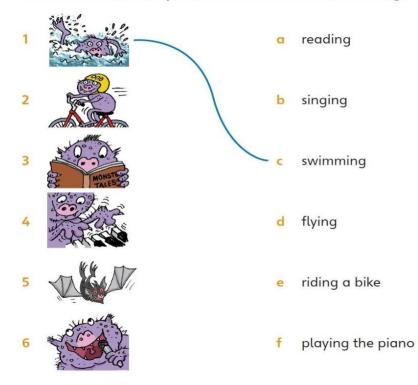




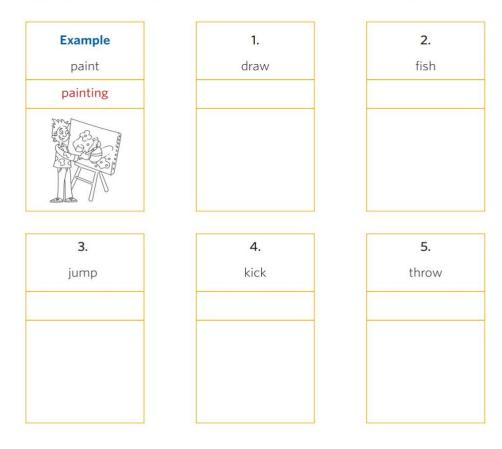


Worksheet 4: Sports and leisure

Match the words and pictures. What is the monster doing?



Write ing at the end of the words. Say your new word. Draw a picture. There is one example.







Worksheet 5: Family and friends

Read and circle the correct words.



Hello, I'm Grace and I'm writing about ⁽¹⁾ *m/ her* family. I live in a small house with ⁽²⁾ *my / your* mum and dad and ⁽³⁾ *our / my* brother. ⁽⁴⁾ *My / His* name is Tom. ⁽⁵⁾ *Our / His* grandma lives in a flat next to us. She loves animals. ⁽⁶⁾ *Her / His* favourite animals are cats. What's ⁽⁷⁾ your / their favourite animal?

Draw your family or friends. Write their names.

Grandma
· ·





Worksheet 6: Food and drink

Look at the pictures and complete the words.

- 1 w<u>a</u>t<u>e</u>r
- 2 ch_ck_n
- 3 _gg



- 4 s s s g s



6 b_rg_rs

5 j___c__



Look and read. Write yes or no. There are two examples.

Examples

Some children are eating.yesA man is eating breakfast.noQuestions.......1. The children are happy.......2. Some girls are eating ice cream.......3. The children are eating fish.......4. The children are at home.......5. There are seven children.......








Worksheet 7: The home

Look at the picture and read the questions. Complete the answers with 'on' or 'next to'. Colour the picture.



- 1 Where's the TV? It's <u>on</u> the cupboard.
- 2 Where's the piano? It's _____ the door.

- 5 Where is the boy? He's reading his bed.
- 6 Where is the armchair? It's ______ the cupboard.
- 7 Where's the rug? It's the chair.

Write 3 sentences about your home.

2. _____

1.

3.

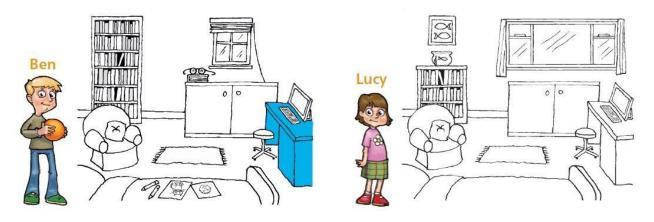


Cambridge Assessment English

Authorised Exam Centre

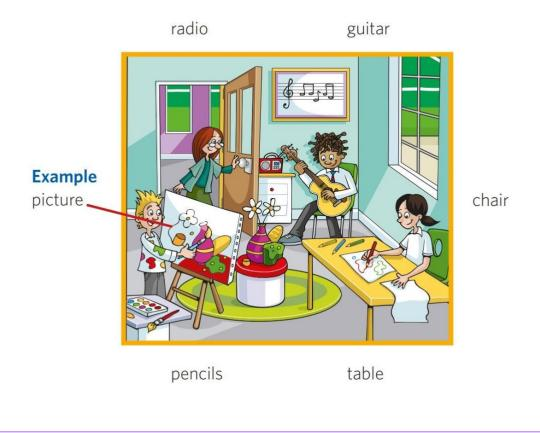
Worksheet 8: School

Read the sentences. Colour the pictures.



- 1 Colour Ben's desk blue.
- 2 Colour Lucy's bed green.
- 3 Colour Ben's rug red.
- 4 Can you colour the painting in Lucy's room? Make it yellow.
- 5 Ben's glasses are on a book. Colour that book orange.
- 6 Colour Ben's two pencils purple.
- 7 Colour the armchair in Lucy's room pink.

Look at the picture and draw lines. There is one example.







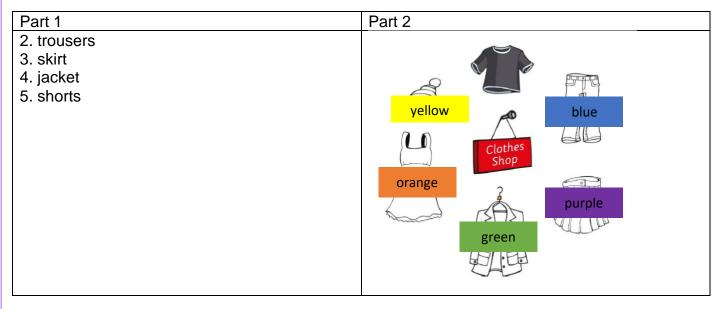
Worksheet 1

Part 1	Part 2
2. under	2. giraffe
3. on	3. mouse
4. in	4. frog
5. in	5. sheep
6. on	6. jellyfish
	7. chicken

Worksheet 2

Part 1	Part 2
2.3	1. head
3. a robot	2. hair
4. 1	3. eye
5. green	4. nose
6. orange	5. mouth

Worksheet 3







Worksheet 4

Part 1	Part 2
2. e	1. drawing
3. а	2. fishing
4. f	3. jumping
5. d	4. kicking
6. b	5. throwing

Worksheet 5

Part 1	Part 2
2. my	Any reasonable answers
3. my	
4. His	
5. Our	
6. Her	
7. your	

Worksheet 6

Part 1	Part 2
2. chicken	1. yes
3. egg	2. yes
4. sausages	3. no
5. juice	4. no
6. burgers	5. yes

Worksheet 7

Part 1	Part 2
2. next to	Any reasonable answers
3. on	
4. next to	
5. on	
6. next to	



English

Authorised Exam Centre

Worksheet 8

